Specification Sheet

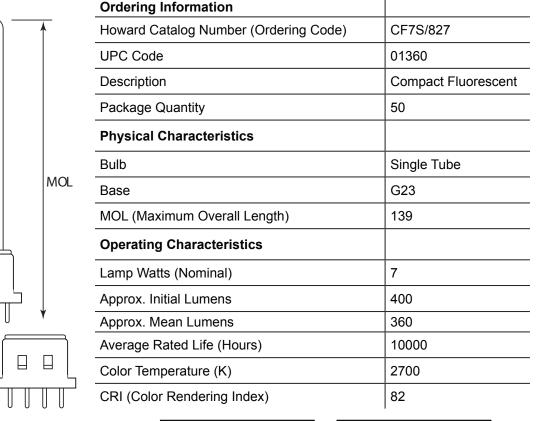
CF7S/827

Compact Fluorescent Lamp - Plug-in

7 Watt Single Tube (2-Pin)



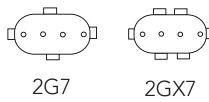
12/14/2011

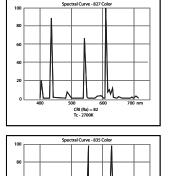


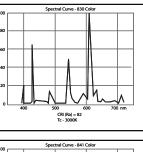
Project:

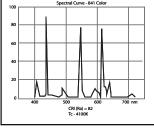
Catalog#:

Approved by:









Note:

1. If the outer glass is broken, shut off the power immediately and remove the lamp after it has cooled.

2. Use within voltage limits recommended by ballast manufacturer.

3. Protect lamp base, socket and wiring against moisture, corrosive atmospheres and excessive heat.

4. Replace the lamp if the outer glass bulb has been scratched, cracked or damaged in any way.

6. Take care in handling and disposing of lamps.

7. Although this product meets TCLP, please dispose in accordance with federal, state and local requirements. cause the outer bulb to crack or shatter. Operating the lamp improperly may result in **PERSONAL INJURY, PROPERTY DAMAGE, BURNS and FIRE**.

8. WARNINGS, CAUTIONS and OPERATING INSTRUCTIONS for

The fixture wattage (rating) must match the wattage indicated on the outer

glass bulb. Do not scratch the outer bulb or subject it to pressure as this could

Compact Fluorescent Lamps: These lamps must be operated

in fixtures designed for use with Compact Fluorescent Plug-in.

9. Specifications subject to change. Actual results may very.

Howard Lighting Products | 580 Eastview Drive | Laurel, MS 39443 (toll free) 800.956.3456 | (direct) 601.422.0033 | (fax) 601.422.1652 www.HowardLightingProducts.com