Rev. G

LUC-018SxxxDSP(SSP)

Features

- 0 -10V Dimmable (Compatible with Passive Dimmers)
- Constant Current Output
- High Efficiency
- Active Power Factor Correction
- All-Around Protection: OVP, SCP and Open Lamp Protection
- Class 2 & SELV Output



Description

The *LUC-018SxxxDSP(SSP)* series operates from a 90 ~ 305 Vac input range. They are designed to be highly efficient and reliable. Features include over voltage, short circuit and open lamp protections.

Models

Output Current	Input Voltage Range(1)	Output Voltage Range	Max. Output Power	Typical Efficiency (2)	Power Factor (2)	Model Number
350 mA	90 ~ 305 Vac	26~ 51 Vdc	18 W	85%	0.94	LUC-018S035DSP(SSP) ⁽³⁾
500 mA	90 ~ 305 Vac	18~ 36 Vdc	18 W	85%	0.94	LUC-018S050DSP(SSP) ⁽⁴⁾
700 mA	90 ~ 305 Vac	13~ 26 Vdc	18 W	84%	0.94	LUC-018S070DSP(SSP) ⁽⁴⁾
1050 mA	90 ~ 305 Vac	9 ~ 17 Vdc	18 W	82%	0.94	LUC-018S105DSP(SSP) ⁽⁴⁾

Notes: (1) UL, FCC certified input voltage range: 100-277Vac; other certified input voltage range except UL, FCC: 100-240Vac.

(2) Measured in 220 Vac input at full load.

(3) Class 2 (USR), Non-Class 2 (CNR).

(4) Class 2 (USR & CNR).

Input Specifications

Parameter	Min.	Тур.	Max.	Notes	
Input Voltage	90 Vac	-	305 Vac		
Input Frequency	47 Hz	-	63 Hz		
Laskage Current			0.75 MIU	UL8750; 277Vac/ 60Hz	
Leakage Current	-	-	0.70 mA	IEC60598-1; 240Vac/ 60Hz	
	-	-	0.28 A	Measured at full load and 100 Vac input	
Input AC Current	-	-	0.12 A	Measured at full load and 220 Vac input	
Inrush Current(I ² t)	-	-	0.18 A ² s	At 220Vac input, 25℃ cold start, duration=176 µs, 10%lpk-10%lpk.See Inrush Current Waveform for the details.	
Power Factor	0.90	-	-	At 100-277Vac, 75%-100%load(13.5- 18W)	

1/10

LUC-018SxxxDSP(SSP) Rev. G

Input Specifications (Continued)

Parameter	Min.	Typ. Max.		Notes	
ТНО	-	-	20%	At 100-277Vac, 75%-100%load(13.5- 18W)	

Output Specifications

Parameter	Min.	Тур.	Max.	Notes	
Output Current Tolerance	-5%lo	-	5%lo	At full load condition.	
Output Current Ripple(pk-pk)	-	30%lo	50%lo	At full load condition.	
No load Output Voltage I_O = 350 mA I_O = 500 mA I_O = 700 mA I_O = 1050 mA	- - -		59.1 V 42 V 34 V 24 V		
Startup Overshoot Current	-	-	10%lo	At full load condition.	
Line Regulation	-	-	±1%	Measured at full load.	
Load Regulation	-	-	±3%	Measured at full load.	
Turn on Dolou Time	-	0.4 s	0.75 s	Measured at full load 120Vac input.	
Turn-on Delay Time	-	0.4 s	0.6 s	Measured at full load 220Vac input.	
Temperature Coefficient of Iomax	-	0.03%/°C	-	Case temperature = 0°C ~Tc max	
12V Auxiliary Output Voltage	10.5 V	12 V	12.5 V		
12V Auxiliary Output Source	-	-	60 mA	60% load~100% load, return terminal is "Dim-"	
Current	-	-	5 mA	50% load~60% load, return terminal is "Dim-"	

Note: All specifications are tested by Cree XLamp XP-G and typical at 25°C unless otherwise stated.

General Specifications

Parameter	Min.	Тур.	Max.	Notes
Efficiency at 120 Vac input: I_{O} = 350 mA I_{O} = 500 mA I_{O} = 700 mA I_{O} = 1050 mA	83% 83% 82% 80%	84% 84% 83% 81%	- - -	Measured at full load and steady-state temperature in 25°C ambient.
Efficiency at 220 Vac input: $I_0 = 350$ mA $I_0 = 500$ mA $I_0 = 700$ mA $I_0 = 1050$ mA	84% 84% 83% 81%	85% 85% 84% 82%	- - -	Measured at full load and steady-state temperature in 25°C ambient.
Efficiency at 277 Vac input: $I_0 = 350 \text{ mA}$ $I_0 = 500 \text{ mA}$ $I_0 = 700 \text{ mA}$ $I_0 = 1050 \text{ mA}$	83% 83% 82% 80%	84% 84% 83% 81%	- - -	Measured at full load and steady-state temperature in 25°C ambient.

2 / 10

LUC-018SxxxDSP(SSP) Rev. G

18W Constant Current IP20 Driver

General Specifications (Continued)

Parameter	Min. Typ. Max.		Max.	Notes
No Load Power Dissipation	-	-	1 W	
MTBF	-	235,900 Hours	-	Measured at 120Vac input, 80%load and 25°C ambient temperature (MIL-HDBK-217F)
Lifetime	-	113,000 Hours	-	Measured at 120Vac input, 80%load and 60°C case temperature, See life time vs. Tc curve for more details
Operating Case Temperature for Safety Tc_s	-20°C	-	+90°C	
Operating Case Temperature for Warranty Tc_w	-20°C	-	+70°C	Humidity: 10% RH to 100% RH No condensation
Storage Temperature	-20°C	-	+85°C	Humidity: 5% RH to 100% RH No condensation
Dimensions Inches (L × W × H) Millimeters (L × W × H)		.72 × 1.65 × 1.2 120 × 42 × 30.5		
Net Weight	-	200 g	-	

Note: All specifications are tested by Cree XLamp XP-G and typical at 25°C unless otherwise stated.

Dimming Specifications

Parameter	Min.	Тур.	Max.	Notes
Absolute Maximum Voltage on the Vdim (+) Pin	-20 V	-	20 V	
Source Current on Vdim (+)Pin	0 µA	200 µA	250 µA	
Dimming Output Range	10%Iomax	-	100%lomax	
Recommended Dimming Input Range	0 V	-	10 V	

Safety & EMC Compliance

Safety Category	Standard
UL/CUL	UL 8750,UL 1310,CAN/CSA-C22.2 No. 250.13,CAN/CSA-C22.2 No. 223-M91
CE	EN 61347-1, EN61347-2-13
PSE	J61347-1, J61347-2-13
СВ	IEC 61347-1, IEC 61347-2-13
KS	KS C 7655
EMI Standards	Notes
J55015, EN 55015 ⁽¹⁾ /CISPR15	Conducted Emission Test & Radiated Emission Test
EN 61000-3-2	Harmonic Current Emissions Class C

3/10

Rev. G

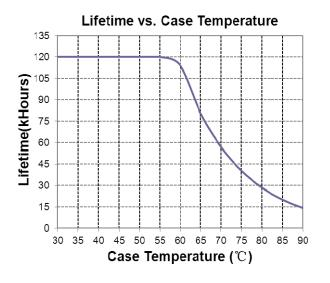
LUC-018SxxxDSP(SSP)

Safety & EMC Compliance (Continued)

EMI Standards	Notes
EN 61000-3-3	Voltage Fluctuations & Flicker
	ANSI C63.4 Class B
FCC Part 15 ⁽¹⁾	This device complies with Part 15 of the FCC Rules. Operation is subject to the following two conditions: [1] this device may not cause harmful interference, and [2] this device must accept any interference received, including interference that may cause undesired operation.
EMS Standards	Notes
EN 61000-4-2	Electrostatic Discharge (ESD):8 kV air discharge, 4 kV contact discharge Level 3,Criteria A
EN 61000-4-3	Radio-Frequency Electromagnetic Field Susceptibility Test-RS Level 3, Criteria A
EN 61000-4-4	Electrical Fast Transient / Burst-EFT
EN 61000-4-5	Surge Immunity Test: AC Power Line: Line to Line 1 kV
EN 61000-4-6	Conducted Radio Frequency Disturbances Test-CS Level 3, Criteria A
EN 61000-4-8	Power Frequency Magnetic Field Test 3A/m , Criteria A
EN 61000-4-11	Voltage Dips Criteria B
EN 61547	Electromagnetic Immunity Requirements Applies to Lighting Equipment

Note: (1) This LED driver meets the EMI specifications above, but EMI performance of a luminaire that contains it depends also on the other devices connected to the driver and on the fixture itself.

Lifetime vs. Case Temperature



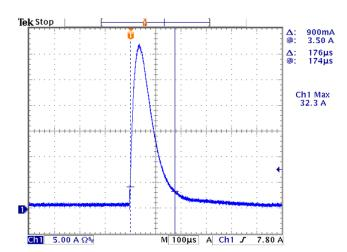
4/10

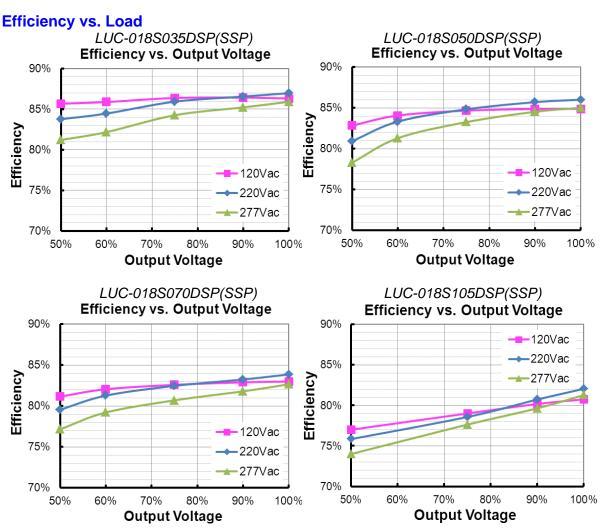
Rev. G

LUC-018SxxxDSP(SSP)

18W Constant Current IP20 Driver

Inrush Current Waveform



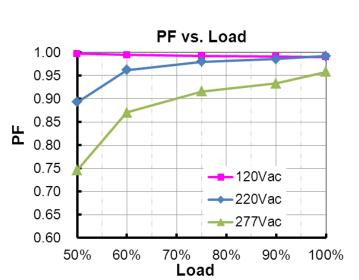


5/10

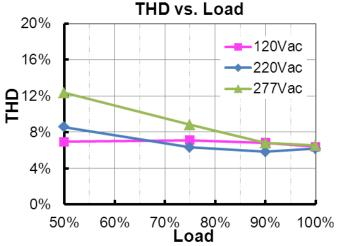
Rev. G

LUC-018SxxxDSP(SSP)





Total Harmonic Distortion



Protection Functions

Parameter	Notes
Over Voltage Protection	Limits output voltage at no load and in case the normal voltage limit fails.
Short Circuit Protection	Auto Recovery. No damage shall occur when any output operating in a short circuit condition. The power supply shall be self-recovery when the fault condition is removed.

Dimming

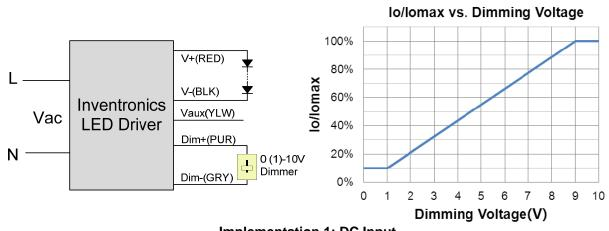
• 0-10V Dimming

The dimmer control may be operated from either a dimmer or from an input signal of 0 – 10Vdc. The recommended implementations of the dimming control are provided below.

Rev. G

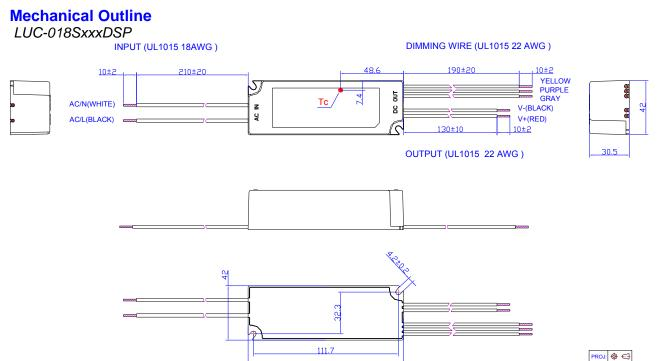
LUC-018SxxxDSP(SSP)

18W Constant Current IP20 Driver



Implementation 1: DC Input

Note : If 0-10V dimming is not used, Dim + can be either open or connected to Vaux.

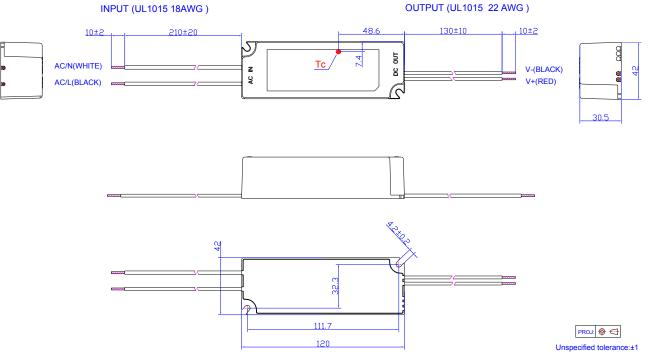


120

Unspecified tolerance:±1

LUC-018SxxxDSP(SSP) Rev. G

LUC-018SxxxSSP



RoHS Compliance

Our products comply with the European Directive 2011/65/EC, calling for the elimination of lead and other hazardous substances from electronic products.

8/10

LUC-018SxxxDSP(SSP)

Rev. G

18W Constant Current IP20 Driver

Revision History

Change	Devi	Description of C	Change	
Date	Rev.	Item	From	То
2012-04-01	A	Datasheet Released	/	/
		Max Case Temperature 90 °C	/	Added
0040 07 47	<u> </u>	Product Picture	/	Updated
2012-07-17	В	Mechanical Outline	/	Corrected
		12 V output voltage (Vaux) Min	11.5 V	10.5 V
0040.00.00		Details of No Load Voltage	/	Added
2012-08-02	С	Details of OVP	/	Added
		Inrush Current(I ² t)	/	Added
0040 00 00	6	Min PF	/	Added
2012-08-30	D	Max THD	/	Added
		Temperature coefficient	/	Added
		Min output voltage	60% Vomax	50%Vomax
2013-08-22	E	Dimming control-12 V source current	/	Corrected
		0~10V Wire Current Sourcing Capability	/	Updated
	F	Dimming Specifications-0~10V Wire Current Sourcing Capability Max.	210 uA	250 uA
		Inrush Current(I ² t)	0.11 A ² s Max.	0.18 A ² s Max.
		Inrush Current Waveform	/	Added
		Efficiency vs. Load Curve	/	Updated
		Power Factor Curve	/	Updated
		Total Harmonic Distortion Curve	/	Added
2015-08-11		Operating Case Temperature for Warranty Tc_w	/	Added
		Environmental Specifications	/	Deleted
		Lifetime	61,900	113,000
		Lifetime vs. Case Temperature Curve	/	Updated
		Double Insulation	/	Added
		Leakage Current	/	Updated
		Turn-on Delay Time at 220 Vac	/	Added
		KS Certificate	1	Added
2017 07 07	6	Turn-on Delay Time at 120Vac	Max.=1.0 s	Max.=0.75 s
2017-07-07	G	Turn-on Delay Time at 220Vac	Max.=0.8 s	Max.=0.6 s
		Net Weight	190 g	200 g

LUC-018SxxxDSP(SSP) Rev. G

Revision History (Continued)

Change	Rev.	Description of Change				
Date	Rev.	Item	From	То		
2017-07-07	G	Note of EMI Standard	/	Added		

10/10