# II B-CP07-2H 2-HOUR CONSTANT POWER LED EMERGENCY DRIVER

# 2-HOUR FEMA OPERATION



RoHS COMPLIANT



# DESCRIPTION

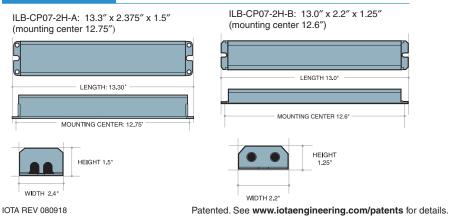
The ILB-CP07-2H from IOTA Engineering is a UL Listed and Classified LED emergency driver that allows the same LED fixture to be used for both normal and emergency operation. In the event of a power failure, the ILB-CP07-2H switches to the emergency mode and operates the existing fixture for **120 minutes**. The unit contains a battery, charger, and converter circuit in a single can and is available in different mounting configurations for individual fixture requirements. The ILB-CP07-2H will operate an LED array load at 7 watts with constant power at a rated output voltage of 10V-60V. The Constant Power design of the ILB-CP07-2H maintains the output wattage to the LED array even as the system voltage diminishes.

### **SPECIFICATIONS**

Input Voltage	(Universal) 120-277VAC, 50/60Hz		
Input Rating (120/277)			
Output Voltage <sup>1</sup>			
Output Current			
Output Power			
Max. AC Driver Output Current			
Power Factor	≥ 0.9		
Emergency Operation	. 120 minutes per FEMA requirements		
Operating Temp	0° to 55° C		
THD	< 20%		
Battery	High Temp Nickel-Cadmium 24 Hour Recharge 7-10 Year Life Expectancy		
Weight			
Approval	for factory and field installation		

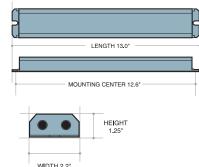
with a + tolerance of 1.5 volts

### DIMENSIONS



**US LISTED** 

ILB-CP07-2H-B: 13.0" x 2.2" x 1.25" (mounting center 12.6")



TYPE:	
PROJECT:	
COMMENTS:	

### **LED OPERATION:**

MODEL NO.

7W LED Load @ 10-60 VDC nom.1

**OUTPUT:** 7 Watts (Constant)

### **PRODUCT ADVANTAGES**

- Meets FEMA requirements for 2-hour operation
- UL Listed for factory and field installation
- Constant Power Design maintains illumination throughout the full runtime with no light degradation
- **Two-wire universal AC input**
- Self-sensing output voltage allows the CP Se-• ries to operate various product types, such as downlights, troffers, or strips, reducing product SKUs for emergency options.

#### **FEATURES**

- UL 924 Listed. UL Listed and Classified to FTBV
- UL 1310 Certified, Output Class 2 Compliant
- Two mounting configurations available
- Long life high temperature recyclable Ni-Cad battery
- Galvanized steel case
- Includes single-piece TBTS test switch and charge . indicator accessory kit
- For use with switched or unswitched fixtures
- 5-Year Warranty. See Warranty Page for details.
- Meets or exceeds all NEC, IBC, and Life Safety Code Emergency Lighting Requirements
- Rated for use in Plenum, Damp Location, Recessed Type IC, and Enclosed and Gasketed Luminaires
- **RoHS** Compliant



Product specifications are subject to change without notice

IDTA ENGINEERING PD BDX 11846 TUCSON, AZ 85734 TEL: 1-800-866-IDTA (4682) FAX: (520) 741-2837 WEB: www.idtaengineering.com

# ILB-CP07-2H 2-HOUR CONSTANT POWER LED EMERGENCY DRIVER

ORDERING GUIDE			
ILB - CP07 - 2H	A (Dual Flex)		
	B (Integral Non-Flex)	-104 → ILB-CP07-2H-B	

## ILB-CP07-2H SAMPLE SPECIFICATION

Supply and install IOTA [Insert 7W model number] Constant Power emergency LED driver system as indicated on the plans. The emergency driver shall be designed for [Select "Internal" or "External"] mounting to the luminaire including a self-contained, high-temperature, sealed, maintenance-free nickel cadmium battery rated for a 10-year service life. The unit shall be provided complete with an illuminated push to test switch. The emergency driver system shall be UL class 2 certified in accordance with UL 1310 and shall be UL listed for use in damp locations and in enclosed and gasketed fixtures with a temperature range of 0° to 55° C.

The AC input shall be a two-wire, universal voltage capable 120 thru 277 VAC, 50/60 Hz and be UL Listed to Category Control Number (CCN) FTBR, Emergency Lighting and Power Equipment, and FTBV, Emergency Light-Emitting-Diode Drivers for field installation. Maximum input power of the emergency driver shall be 3.7 watts.

The unit charger shall consist of a two-stage charging system which samples the battery in relation to its temperature, state of charge and input voltage fluctuations. The charger shall be current limited, temperature compensated, short-circuit protected with reverse polarity protection. A low voltage battery disconnect (LVD) circuit shall be provided and will disconnect the load and circuitry from the battery when it reaches approximately 80 to 85% of its nominal terminal voltage, preventing a non-recoverable, deep-discharge condition as well as equipment initialization failure when utility power is restored. The unit shall achieve a full recharge in 24-hours.

The emergency driver shall accommodate an LED load with a forward voltage requirement ranging from 10 to 60 VDC. The output voltage sensing shall be automatic and instantaneous with a resulting, inversely-proportional current to maintain constant power to the LED array with an output tolerance of +/- 3%. The unit shall supply the rated load for a minimum of 1 1/2 hours or to 87 1/2% of rated battery terminal voltage. The output power to the LED load during emergency operation shall be held constant 7 watts from minute one throughout the entire emergency run time resulting in no loss or degradation of the light source during emergency operation.

The unit shall be furnished with an electronic, AC-lockout circuit which will connect the battery when the AC circuit is activated, and an electronic brownout circuit which will enable a transfer to emergency operation when utility power dips below an acceptable level. Maximum remote mounting distance of the emergency driver shall be 50-feet.

# Emergency Lumen Performance - ILB-CP07-2H

Approx. Luminaire Efficacy	Minute 1	Minute 45	Minute 90
100 lm/W	700	700	700
110 lm/W	770	770	770
120 lm/W	840	840	840
130 lm/W	910	910	910

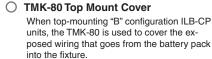


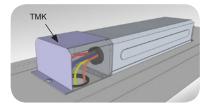
Visit **www.iotaengineering.com/cptools** to access our online CP performance calculator for additional performance data and other specification resources.



The ILB-CP07-2H is UL Listed and Classified for Field Installation. Refer to the "CP Series Compatibility and Suitability of Use Guidelines" addendum for complete project installation requirements.

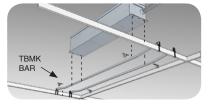
### ACCESSORIES






#### O TBMK T-Grid Mounting Kit

Use the TBMK mounting kit to remote mount flexed units within a grid ceiling. The ILB-CP is secured to the TBMK bars which mount to the T-bars of the ceiling grid. The flexible conduit of the ILB-CP connects to the fixture.



#### O RME1 Remote Mounting Enclosure

The RME1 enclosures accepts "B" configuration ILB-CP units for remote mounting. The ILB-CP is secured within the enclosure and wiring is routed through the 2 ft. of flexible conduit. Can be used in conjunction with the TBMK for grid ceilings.



IDTA ENGINEERING PO BOX 11846 TUCSON, AZ 85734 TEL: 1-800-866-IDTA (4682) FAX: (520) 741-2837 WEB: www.iotaengineering.com