

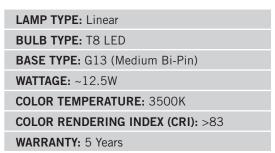


# KT-LED12.5T8-48GC-835-D

T8 LED LAMP

## **DESCRIPTION**

12.5W T8 LED | 3500K | >83 CRI | High Efficiency





- Replacement for Conventional Fluorescent Lamp
- · Listed on DLC Qualified Product List
- 50,000+ Hour Lifetime
- Approximately 50% More Energy Efficient that Standard F32T8 Lamps
- Environmentally Friendly: No Mercury Used
- Instant Startup
- Frosted Lens Eliminates Pixelation















- UL Classified
- Operating Temperature: -20°C/-4°F to 45°C/113°F
- Integral Driver (Isolated), Eliminates the Need for External Driver or Ballast
- 120+ Lumens per Watt
- Improved Lamp Durability with Shatterproof Coated Glass
- ETL Sanitation Listed NSF/ANSI Standard 2 Food Equipment

#### OPERATING SPECIFICATIONS

## **ELECTRICAL CHARACTERISTICS**

Input Voltage	Power Consumption	Power Factor	Input Current
120-277Vac	~12.5W	>0.9	0.12A @ 120V 0.05A @ 277V

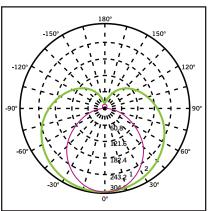
## **RATED LIFE**

L70 (Hours)	50,000

## PHOTOMETRIC CHARACTERISTICS

Color Temperature (CCT)	3500K	
Luminous Flux	1700 lm	
Color Rendering Index (CRI)	>83	
Efficacy	129 lm/W	
Beam Angle	240°	
Visible Light Area	325°	

#### POLAR CANDELA DISTRIBUTION



Maximum Candela = 1248.55 Located at Horizontal Angle = 0, Vertical Angle 0

- 1. Violet Vertical Plane through Horizontal Angles (90-270)
- 2. Green Vertical Plane through Horizontal Angles (0-180)





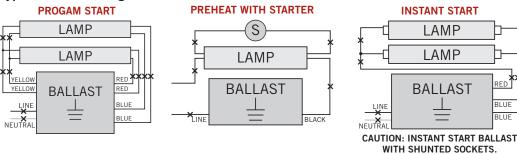
# KT-LED12.5T8-48GC-835-D

T8 LED LAMP

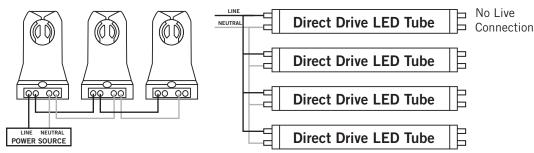
#### WIRING DIAGRAMS

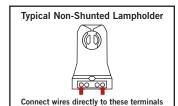
1. Cut all existing connections to ballast as shown below and remove ballast.

### **Typical Ballast Configurations:**



2. Re-wire fixture as shown below.





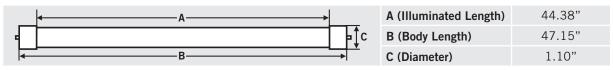
# CAUTION: Use only non-shunted lampholders.

Do not install product in a fixture with shunted lampholders (found in all fixtures using instant start ballasts). If the current lampholders are shunted, remove them and replace them with non-shunted lampholders. Make new connections directly to terminals as indicated above.

Keystone can provide any style replacement lampholders. Call us at 800-464-2680.

## PHYSICAL CHARACTERISTICS

#### LAMP DIMENSIONS



NOMINAL LENGTH: 48" BASE TYPE: G13 (Medium Bi-Pin)

### ORDERING INFORMATION

ORDER CODE	PACKAGING STYLE	PACK QTY.	ITEM STATUS
KT-LED12.5T8-48GC-835-D-CP	Carton Pack (Egg Crate Packaging)	25	Quick Ship

## CATALOG NUMBER BREAKDOWN

