



KTLD-85-UV-SC2600-56-VDIM-U4

CONSTANT CURRENT PROGRAMMABLE LED DRIVER

DESCRIPTION

LED Driver | 50W | 120-277V Input | 860-2600mA Programmable Output Current

TOTAL POWER: 85W OUTPUT CURRENT: 860–2600mA **INPUT VOLTAGE:** 120–277Vac ±10% DIMMING: 0-10V **INPUT FREQUENCY: 50/60 Hz WARRANTY:** 5 Years











PRODUCT FEATURES

- Meets FCC Part 15 (Class B) consumer limits
- Short circuit overload and open load protection
- Dimmable with 0–10V dimmer (down to 1% at max. output current)
- Auxiliary Power: 12Vdc; 200mA max.
- THD: <20%

- 20°C/–4°F to 50°C/122°F operating temperature
- 90°C/194°F maximum case temperature
- Input frequency: 50/60 Hz
- Programmable output current via Keystone supplied
- Programming jig

PROGRAMMING FEATURES

- Drive current (10mA increments)
- Minimum dimming level (1%, 3%, 5%, 7%, or 10%)
- Dimming curve (linear, log, inverse log, or square-law)
- Minimum dimming voltage (1V, 1.5V, or 2V)
- Maximum dimming voltage (7V, 8V, or 9V)
- Dim-to-off voltage (0.8V, 1V, 1.2V, or N/A)
- Thermal foldback temperature (75°C/167°F, 80°C/176°F, 85°C/185°F, or 90°C/194°F)

WHAT'S NEEDED? A SmartCurrent Programmable LED Driver, the SmartCurrent Cradle, and a computer.





ELECTRICAL SPECIFICATIONS

Input Voltage Range	120-277Vac ±10%					
Frequency	50/60 Hz					
Power Factor	>0.9 under 120~277Vac Input with 80~100% load condition (for all output currents)					
Inrush Current	80A @277V					
Max. Input Current	0.89A @120V, 0.44A @240V, and 0.38A @277V					
THD	<20% under 120~277Vac input with 80~100% load condition (for all output currents)					
Load Regulation	± 2%					
Line Regulation	± 1%					
Output Tolerance	± 5% at full load condition					
Turn-On Delay Time	<0.75 seconds at full load condition					
Overshoot	<10% at full load condition					
No Load Power Consumption <2W						
Ripple and Noise (pk-pk)	<3%					
Withstand Voltage Input to output, 2,800Vdc, 2mA						
Leakage Current	Maximum 0.5mA at 277Vac, 60Hz input					
Protection	 Over Voltage Protection: Hiccup mode. Protection will trigger when load voltage exceeds specified output voltage and will auto recover after the fault mode is removed. Over Current Protection: Hiccup mode. Protection will trigger when load current exceeds specified output current and will auto recover after the fault mode is removed. Short Circuit Protection: Hiccup mode. Protection will trigger when short circuit and will auto recover after the fault mode is removed. 					
	Over Temperature Protection: Protection will trigger when driver overheats and auto-recovery when cooled down.					





KTLD-85-UV-SC2600-56-VDIM-U4

CONSTANT CURRENT PROGRAMMABLE LED DRIVER

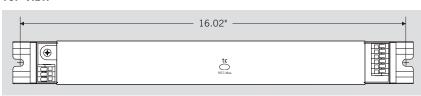
PRODUCT SPECIFICATIONS

Max. Output	Output Current	Output Voltage	осу	Typical Efficiency at 120V	Typical Efficiency at	Typical Efficiency at 277V	Remote Mounting Distance (#18 AWG)	Class 2	
Power					240V			US	Canada
85W	860–2600mA	10-56V	60V	85%@ 2.6A, 33Vdc 87%@ 0.86A, 56Vdc	87%@ 2.6A, 33Vdc 87%@ 0.86A, 56Vdc	87%@ 2.6A, 33Vdc 87%@ 0.86A, 56Vdc	24 ft.	1	


PHYSICAL SPECIFICATIONS



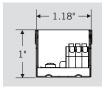
TOP VIEW



FRONT VIEW



SIDE VIEW



WIRING SPECIFICATIONS

INPUT	Terminal Block			
OUTPUT	Terminal Block	Ground	\vdash	V0 (-): LED load, negative (-)BTIN
DIMMING	Terminal Block	Neutral		V0 (+): LED load, positive (+) PRG/BTIN: For programming and bluetooth acc
		Live		Aux 12Vdc (+): Auxiliary 12Vdc output, positiv RTN: Dimming and auxiliary output, negative (
				Dimming (+): Dimming, positive (+)





KTLD-85-UV-SC2600-56-VDIM-U4

CONSTANT CURRENT PROGRAMMABLE LED DRIVER

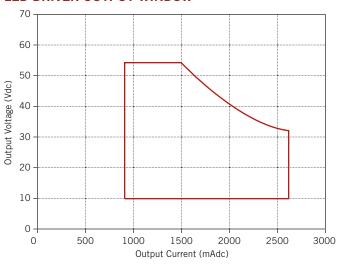
ENVIRONMENTAL SPECIFICATIONS

Operating Temperature	-20°C/-4°F to 50°C/122°F
Storage Temperature	-40°C/-40°F to 85°C/185°F
Humidity	5% to 95%
MTBF	209,100 hours at 40°C/104°F ambient (~70°C/~94°F case temperature)
Life Rating	85,000 hours at 120Vac input, 100% load and 60°C/140°F case temperature
Maximum Case Temperature	90°C/194°F

SAFETY AND EMC COMPLIANCE

UL/cUL	UL 8750, Class P, Type HL		
CE	EN61347-1, EN61347-2-13		
FCC, 47CFR Part 15	ANSI C63.4:2009 Class B (consumer limit)		
EN61000-3-2	Harmonic Current Emissions Class C		

LED DRIVER OUTPUT WINDOW



Note: driver is in constant power mode from 1500mA to 2600mA.

ORDERING INFORMATION

ORDER CODE	PACKAGING STYLE	PACK QUANTITY	ITEM STATUS
KTLD-85-UV-SC2600-56-VDIM-U4-CP	Carton Pack	TBD	Quick Ship

CATALOG NUMBER BREAKDOWN

KTLD-85-UV-SC2600-56-VDIM-U4-CP

- 1 Keystone Technologies LED Driver
- 2 Max. Output Wattage
- 3 120-277V Input
- 4 Smart Current
- 5 Max. Output Current
- 6 Max. Output Voltage
- 7 0-10V Dimming
- 8 Case Style
- 9 Packaging Style