Rev. C

LLC-040SxxxRSP

40W Constant Current IP20 Driver

#### **Features**

- Leading Edge and Trailing Edge AC Dimmable
- Constant Current Output
- High Efficiency (Up to 86%)
- Active Power Factor Correction (Up to 0.95)
- All-Around Protection: SCP and OLP
- Class 2 Output

### **Description**



The *LLC-040SxxxRSP* series operates from a 90 ~ 132 Vac input range. They are designed to be highly efficient and reliable. Features include dimming control with leading edge and trailing edge, open lamp, short circuit and thermal protections.

#### Models

Output Current	Input Voltage Range(1)	Output Voltage Range	Max. Output Power	Efficiency (2)	Power Factor (2)	Model Number	
350 mA	90 ~ 132 Vac	60-100Vdc	35 W	86%	0.95	LLC-040S035RSP	
500 mA	90 ~ 132 Vac	40-70 Vdc	35 W	85%	0.95	LLC-040S050RSP	
700 mA	90 ~ 132 Vac	30-50 Vdc	35 W	85%	0.95	LLC-040S070RSP <sup>(3)</sup>	
820 mA	108 ~ 132 Vac	30-42 Vdc	35 W	85%	0.95	LLC-040S082RSP <sup>(3)</sup>	
1050 mA	90 ~ 132 Vac	20-33 Vdc	35 W	83%	0.95	LLC-040S105RSP <sup>(3)(4)</sup>	

Notes: (1) Certified input voltage range: 108-120Vac(LLC-040S082RSP), 100-120Vac(other models).

(2) Measured in 120 Vac input with full conduction angle at full load.

(3) UL Class 2 (US).

(4) CUL Class 2 (Canada).

### **Input Specifications**

Parameter	Min.	Тур.	Max.	Notes	
Input Voltage	90 Vac	-	132 Vac		
Input Frequency	57 Hz	-	63 Hz		
Leakage Current	-	-	0.5 mA	At 120Vac, 60Hz input.	
Input AC Current	-	-	0.5 A	Measured at full load and 120 Vac input.	
Inrush Current	-	-	50 A	At 120Vac input, 25℃ cold start, duration=200 us, 10%lpk-10%lpk.	
Inrush Current(I <sup>2</sup> t)	-	-	0.05 A <sup>2</sup> s		
Power Factor	0.93	-	-	- At 120Vac, 75%load-100%load(30~40W)	
THD	-	-	20%		

### LLC-040SxxxRSP

Rev. C

### Output Specifications

Parameter	Min.	Тур.	Max.	Notes
Output Current Tolerance	-5%lo	-	5%lo	Full load condition, Input voltage from 110Vac to 132Vac
Startup Overshoot Current	-	-	10%lo	Full load condition
No Load Output Voltage $I_O = 350 \text{ mA}$ $I_O = 500 \text{ mA}$ $I_O = 700 \text{ mA}$ $I_O = 820 \text{ mA}$ $I_O = 1050 \text{ mA}$	- - - -	- - - -	120V 84V 60V 50.5V 39.5V	
Line Degulation	-	-	±30%	90Vac to 110Vac input.
Line Regulation	-	-	±3%	110Vac to 132Vac input.
Lood Regulation	-	-	±30%	90Vac to 110Vac input.
Load Regulation	-	-	±3%	110Vac to 132Vac input.
Turn-on Delay Time	-	0.40s	0.75s	Measured at 120Vac input, 75%load-100%load
Dimming Range	0%lo	-	100%lo	
Temperature coefficient	-	-	0.03%/°C	Case temperature = 0°C ~Tc max

Note: All specifications are typical at 25 °C unless otherwise stated.

### **General Specifications**

Parameter	Min.	Тур.	Max.	Notes	
Efficiency at 120Vac Input: $I_O = 350 \text{ mA}$ $I_O = 500 \text{ mA}$ $I_O = 700 \text{ mA}$ $I_O = 820 \text{ mA}$ $I_O = 1050 \text{ mA}$	84% 83% 83% 83% 81%	86% 85% 85% 85% 83%		Measured at full load with full conduction angle and steady-state temperature in 25° ambient.	
No Load Power Dissipation	-	-	3 W		
MTBF	-	448,300 Hours	-	Measured at 120Vac input, 80%load and 25°C ambient temperature (MIL-HDBK-217F)	
Lifetime	-	62,500 Hours	-	Measured at 120Vac input, 80%Load and 60°C case temperature; See life time vs. Tc curve for the details	
Operating Case Temperature for Safety Tc_s	-20 °C	-	+90 °C		
Operating Case Temperature for Warranty Tc_w	-20 °C	-	+65 °C	Humidity: 10% RH to 90% RH.	
Storage Temperature	-30 °C	-	+65 °C	Humidity: 5% RH to 90% RH	

LLC-040SxxxRSP

Rev. C

**General Specifications** 

Parameter	Min.	Тур.	Max.	Notes
Dimensions Inches (L × W × H) Millimeters (L × W × H)	5.31 × 1.73 × 1.2 135 × 44 × 30.5			
Net Weight	-	275 g	-	

Note: All specifications are typical at 25 °C unless otherwise stated.

### Safety & EMC Compliance

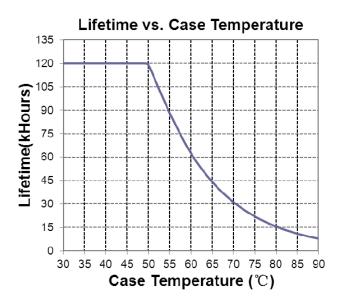
Safety Category	Standard			
UL/CUL	UL8750, UL1310, UL1012, CAN/CSA-C22.2 No. 223-M91, CSA C22.2 No. 107.1-01			
EMI Standards	Notes			
EN 55015 <sup>(1)</sup>	Conducted emission Test & Radiated emission Test			
EN 61000-3-2	Harmonic Current Emissions			
EN 61000-3-3	Voltage Fluctuations & Flicker			
	ANSI C63.4:2009 Class B			
FCC Part 15 <sup>(1)</sup>	This device complies with Part 15 of the FCC Rules. Operation is subject to the following two conditions: [1] this device may not cause harmful interference, and [2] this device must accept any interference received, including interference that may cause undesired operation.			
EMS Standards	Notes			
EN 61000-4-2	Electrostatic Discharge (ESD): 8 kV air discharge, 4 kV contact discharge			
EN 61000-4-3	Radio-Frequency Electromagnetic Field Susceptibility Test-RS			
EN 61000-4-4	Electrical Fast Transient / Burst-EFT: level 3, criteria A			
EN 61000-4-5	Surge Immunity Test: AC Power Line: line to line 1 kV			
EN 61000-4-6	Conducted Radio Frequency Disturbances Test-CS			
EN 61000-4-8	Power Frequency Magnetic Field Test			
EN 61000-4-11	Voltage Dips			
EN 61547	Electromagnetic Immunity Requirements Applies To Lighting Equipment			

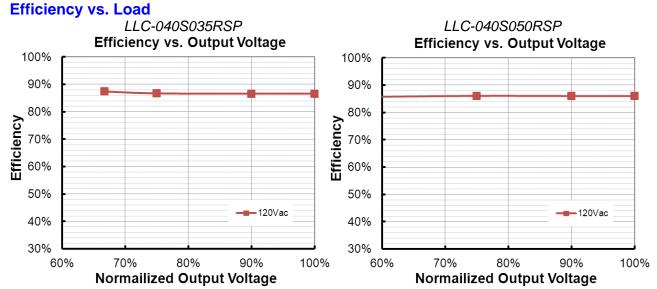
**Note:** (1) This LED driver meets the EMI specifications above, but EMI performance of a luminaire that contains it depends also on the other devices connected to the driver and on the fixture itself.

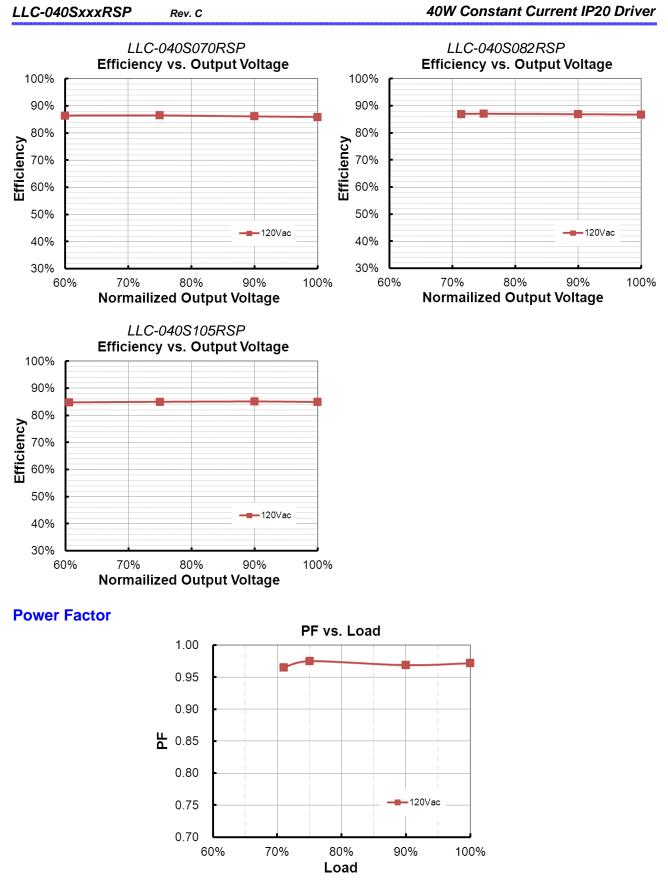
Rev. C

### Lifetime vs. Case Temperature Curve

LLC-040SxxxRSP







5/8

www.inventronics-co.com

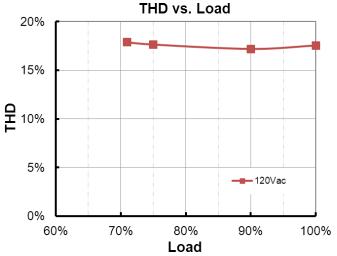
Fax: 86-571-86601139

Rev. C

### LLC-040SxxxRSP

40W Constant Current IP20 Driver

### **Total Harmonic Distortion**



### **Protection Functions**

Parameter	Min.	Тур.	Max.	Notes	
Short Circuit Protection	Hiccup. The power supply shall be self-recovery when the fault condition is rem				

### **Dimmer Recommendation**

Manufacturer	Туре	Applicable Voltage	Power Rating	Notes
LUTRON	SKYLARK CTCL-153PDH	120Vac	600W	
LUTRON	DIVA DVF-103P	120Vac	600W	
LUTRON	SKYLARK S-600P-WH	120Vac	600W	
LUTRON	SKYLARK CT-600PR-WH	120Vac	600W	
LUTRON	SKYLARK LX-103PL-WH	120Vac	1000W	

### **Dimmer Recommendation (Continued)**

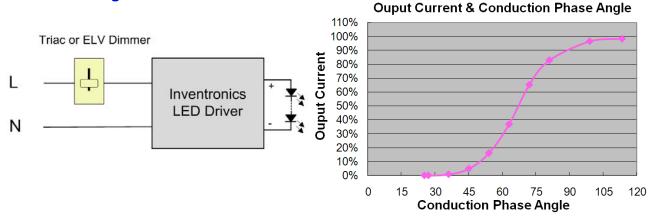
Manufacturer	Туре	Applicable Voltage	Power Rating	Notes
LUTRON	MAESTRO MA-1000-WH	120Vac	600W	
LEVITON	011-IPI06-1LZ	120Vac	600W	
LEVITON	011-IPI10-1LZ	120Vac	1000W	

40W Constant Current IP20 Driver

LLC-040SxxxRSP

Rev. C

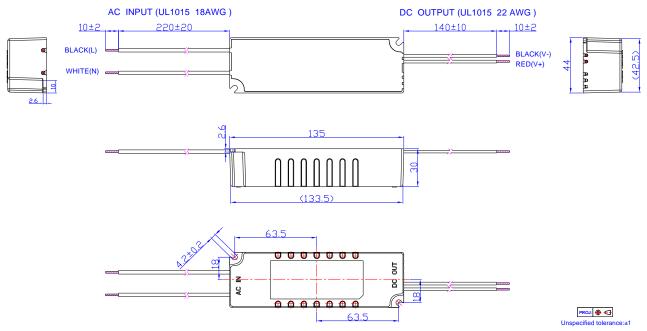
### **TRIAC Dimming Control**



#### Implementation: Dimming with Triac or ELV Dimmer

Parameter	Min.	Тур.	Max.	Notes
Dimming Range	0%lo	-	100%lo	Measured at 120 Vac input.
Conduction Angle	0°	-	180°	Measured at 120 Vac input.

### **Mechanical Outline**



### **RoHS Compliance**

Our products comply with the European Directive 2011/65/EC, calling for the elimination of lead and other hazardous substances from electronic products.

LLC-040SxxxRSP

Rev. C

**Revision History** 

Change	Rev.	Description of	f Change	
Date		Item	From	То
2012-10-16	А	Datasheet Release	/	/
		Line Regulation (110Vac to 132 Vac)	±2%	±3%
		PF	0.98	0.95
2013-03-21	В	PF curve updated	350 mA model curve	820 mA model curve
		THD curve (820 mA)	/	Added
		Dimming curve	/	Updated
		Turn-on Delay Time at 120Vac	Max.=1.0 s	Max.=0.75 s
	С	Operating Case Temperature for Warranty Tc_w	/	Added
2017-01-06		Environmental Specifications	/	Deleted
2011 01 00	Ũ	Net Weight	255 g	275 g
		Note of EMI Standard	/	Added
		Derating Curve	/	Deleted

8/8