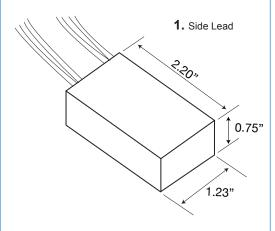


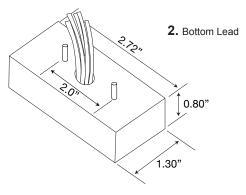
AC LED Drivers 15/30/60 WATTS

NEW RS LED SERIES



PHYSICAL DIMENSIONS





Dimensions: +/- 0.02"

PACKING INFORMATION

Carton Quantity: 100 count Carton Weight: 9lbs 15.2oz

Unit Weight: 2.4oz

ELECTRONIC RS LED SERIES

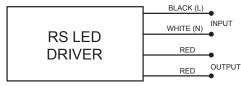
No Minimum Load - Full Range Dimming

SPECIFICATIONS Input Voltage 120VAC, 230VAC, 277VAC Input Frequency 50/60Hz **Nominal Output** 12VAC Voltage Power Factor 0.90 -20° - +50°C Ambient Temp. Max. Case Temp. (Tc) 90°C Class 2 Yes (Isolated Secondary) Dimming Yes **Short Circuit Protection** Yes Case Material Aluminum

FEATURES

- 1) Suitable for use with AC LED
- 2) Suitable for use with Halogen
- 3) Broader lamp compatibility
- 4) Broader dimmer compatibility
- 5) Recommended ELV dimming
- 6) Now available in 230V & 277V
- 7) For use in dry and damp locations

WIRING SPECIFICATIONS



Leads: 6", AWG#18 stranded, 300V, 105°C

REGULATORY APPROVALS

- RoHS Compliant
- UL8750 Compliant





Max Watts	Input Volts	Input Amps	Nominal Output Volts	Max Output Amps	Case Style	Hatch Part No.
15	120	0.15	12	1.30	1	RS12-15M-LED
					2	RS12-15BF-LED
	230	0.08	12	1.30	1	RS12-15M-LED-230
					2	RS12-15BF-LED-230
	277	0.07	12	1.30	1	RS12-15M-LED-277
					2	RS12-15BF-LED-277
30	120	0.30	12	2.50	1	RS12-30M-LED
					2	RS12-30BF-LED
	230	0.16	12	2.50	1	RS12-30M-LED-230
					2	RS12-30BF-LED-230
	277	0.13	12	2.50	1	RS12-30M-LED-277
					2	RS12-30BF-LED-277
60	120	0.60	12	5.00	1	RS12-60M-LED
					2	RS12-60BF-LED
	230	0.31	12	5.00	1	RS12-60M-LED-230
					2	RS12-60BF-LED-230
	277	0.26	12	5.00	1	RS12-60M-LED-277
					2	RS12-60BF-LED-277

Please refer to LED product manufacturer data sheets for compatibility with the RS LED products. Hatch does not perform compatibility and/or dimmer compatibility testing with other manufacturers LED lamp products. See lamp manufacturers listings of approval of their products with our drivers.