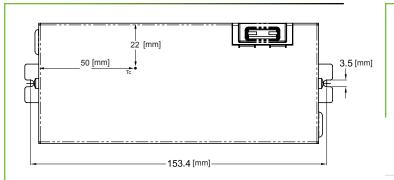

## SIZING INFORMATION



## Input 6" # 18AWG Black (L), White (N), Green (G) 6" # 18AWG Red (+), Black/White (-) Dimming 6" # 24AWG Purple (+), Grey (-)

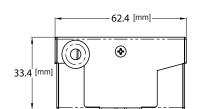


## PACKAGING INFORMATION

WIRING INFORMATION

We	ight	0.57 lbs
Qua	antity	30 pc/carton

Always confirm fit with a physical sample. Specifications subject to change without notice.



## **KEY SELECTOR GUIDE**

Hatch V-LOC Technology enables quick and easy setting of driver output voltage with the simple click of a key. Select the appropriate V-LOC key for the desired output voltage and click it into the driver. The keys are **interchangeable** across the Hatch V-LOC constant voltage LED Driver product family.

Key Part	Output Voltage	Max lout (A)		
Number		XWV40-1248-UNV-I	XWV60-1248-UNV-I	XWV96-2448-UNV-I
X12V	12V	3.33	5	
X24V	24V	1.67	2.5	4
X36V	36V	1.11	1.67	2.67
X48V	48V	0.833	1.25	2

(Keys are marked with output voltage)

Contact Hatch for custom key values.



